Park Model Ry Cabins

Vacation Homes on Wheels



Shown with burgundy metal roof, American walnut vinyl siding, clay windows and door. Other options pictured include additional raised roof area, and trapezoid windows.

Custom Built by:



Lykens, PA www.rockymtnsheds.com

Authorized Park Model Dealer




RUSTIC STYLING WITH MODERN CONVENIENCES.




INDEX






Pocono Series ... 6 (Loft Included)



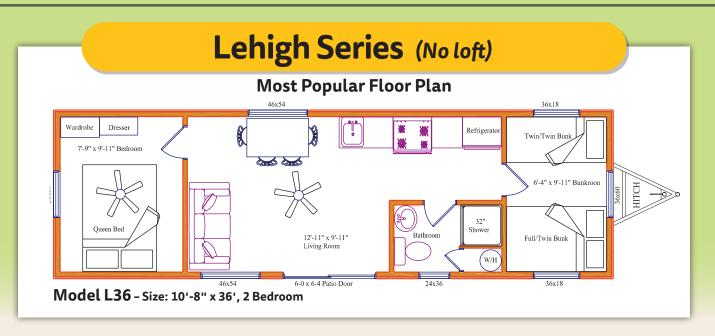
Keystone Series ... 8 (With or Without Loft)

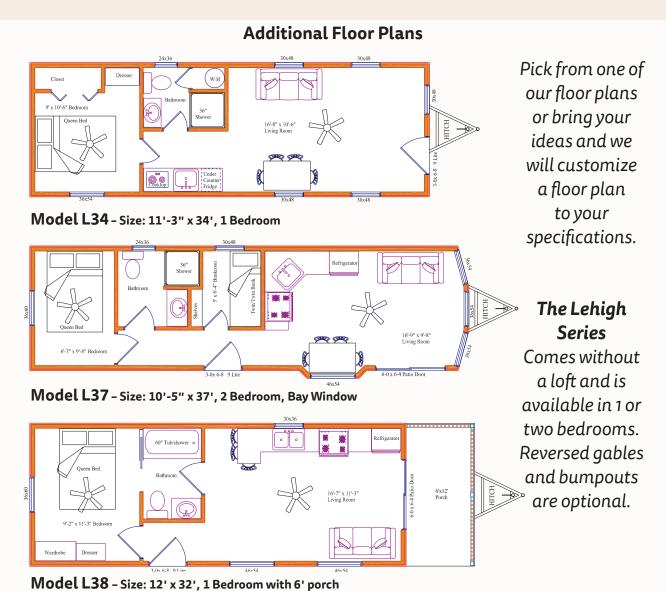


The pictures and illustrations in this literature show optional furnishings and upgrades.



Choose a floor plan that best suits your needs and add the options you like to make your weekend get-a-way a special place to relax with your family and friends.

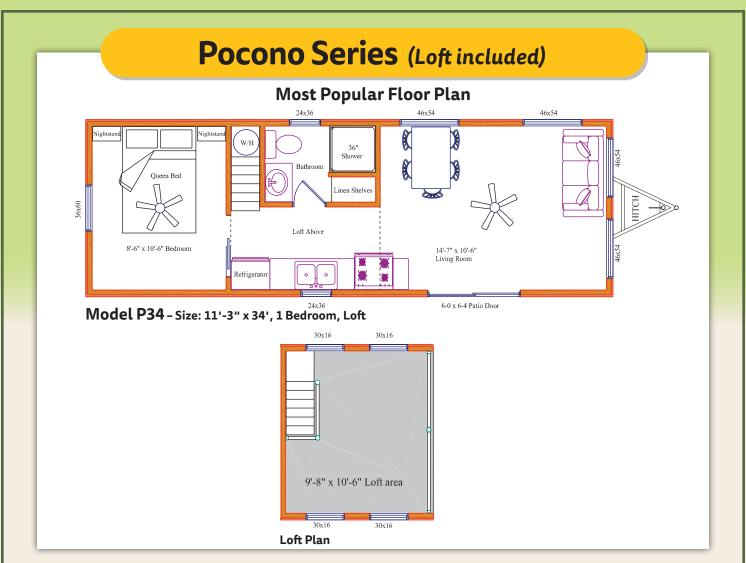




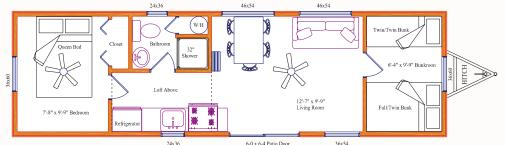
All Park Model RVs are limited to 400 square feet. Porches are not calculated in the 400 square feet.

The pictures and illustrations in this literature show optional furnishings and upgrades.





Additional Floor Plans



Model P37 - Size: 10'-6" x 37', 2 Bedroom, Loft



The Pocono Series

Comes with a loft which provides extra room for the children to play or simply use as a spare storage room. Access with stairs or removable ladder.

The pictures and illustrations in this literature show optional furnishings and upgrades.

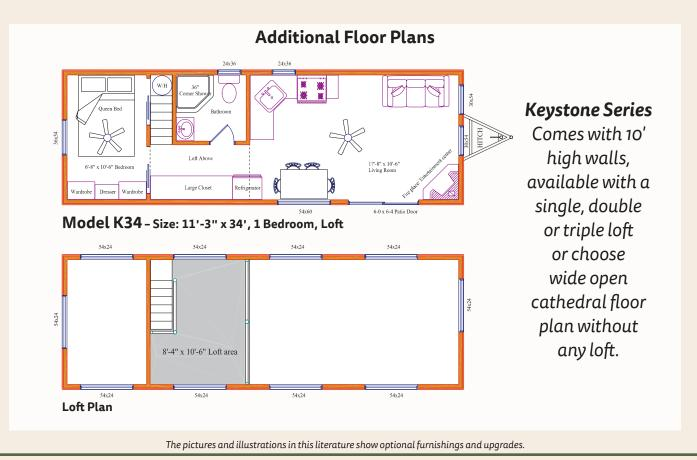


generation of your family can have great memories to cherish.

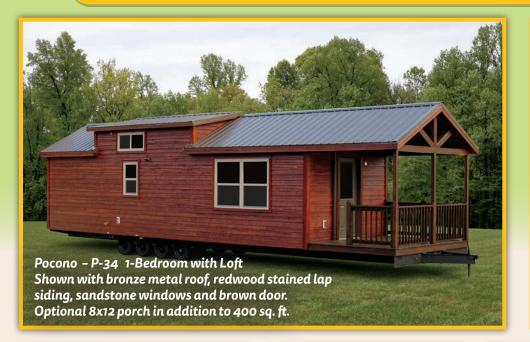
stained walls.

Most Popular Floor Plan 21x30 54x60 102 Buth 104 Above 1277 x 9.9° Loft Above 1277 x 9.9° Loft Above 1277 x 9.9° Loft Above 14x30 Nodel K37 - Size: 10'-6" x 37', 2 Bedroom, 1-½ Bath, Double Loft Sta24 54x34 54x3

Maximize your square footage with lofts.



Custom Park Models



Our Rocky Mountain Structures team is dedicated to providing the highest quality and best service from design to installation!







Construction Standards

- · Heavy Duty Steel Chassis with Outriggers and Detachable Hitch
- 2x6, 16" On Center Floor Joists
- 34" Sub Floor
- 2x4 Exterior Walls
- 7/16" OSB Wall Sheeting
- 50 lbs. Snow Load Roof System
- R-19 Floor and Roof Insulation
- · Poly Board Underbelly
- R-13 Wall Insulation
- House Wrap
- 6" Roof Overhangs
- White Vinyl Thermo-Pane Silverline Windows
- Sliding Glass Door or 9 Lite House Door

- · G-100 Metal Roof
- T&G Knotty Pine Interiors (Clear Finished)
- Solid Pine Raised Panel Interior Doors
- · Woodgrain Vinyl Flooring
- Two 52" Ceiling Fans with Lights
- 20 Gallon Electric Water Heater
- Smoke Detectors
- · Fire Extinguisher
- 50 Amp RV Hook Up
- · Two Cable Outlets
- 12,000 BTU Heat and Air Ductless Mini Split System
- · Standard Loft Height 48"

- Choice of Stained 6" LP Lap Siding, or Vinyl Dutch Lap Siding
- RVIA Seal

KITCHEN STANDARD FEATURES:

- 10 ft. Length of Pine Cabinetry
- · Under-Counter Refrigerator
- Two-Burner Electric Cook Top
- Space Saver Microwave

BATHROOM STANDARD FEATURES:

- Shower
- Pedestal Sink
- Residential-Style Commode
- Linen Shelves
- Bath Exhaust Fan

MANY OPTIONS AVAILABLE - CONTACT A SALESMAN FOR MORE DETAILS

The pictures and illustrations in this literature show optional furnishings and upgrades. Due to continual product improvement, Rocky Mountain Structures LLC reserves the right to change specifications at any time and assumes no responsibility for any errors in this literature.

Color Choices

LP® LAP SIDING STAIN COLORS








LOG SIDING STAIN COLORS







Cedar

Redwood

Mushroom

GP VISION PRO VINYL SIDING COLORS



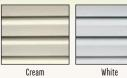












(Limited Lifetime Warranty)

STONE VENEER

For more colors, see www.VersettaStone.com



Plum Creek color

MASTIC QUEST® VINYL SIDING COLORS

(Limited Lifetime Warranty)













Timberstone

VINYL SHAKE COLORS







Colonial Gray Sandalwood Rus

GAF TIMBERLINE SHINGLE COLORS

(Lifetime Warranty)

28 GA. PREMIUM G-100 METAL ROOFING

(40-Year Warranty, more colors available)

















Charcoal















MANY MORE COLOR OPTIONS AVAILABLE - SEE A SALESMAN FOR ACTUAL SAMPLES

(Brochure colors may not be accurate)


FINANCING AVAILABLE

For payment estimator, go to **RockyMtnSheds.com** and click "Financing."



Serving Campgrounds, RV Parks, and More...Nationwide!







20 Park Model Cabins at Pine Haven Park in Cape May, NJ

- Turn Key Ready
- Financing Available
- RV Classification
- Built Locally in PA
 NO Building Permits
 - NO Real Estate Taxes



As a member of the Recreational Vehicle Industry Association, Rocky Mountain Structures, LLC meets or exceeds industry standards as part of our commitment to ensure our customers of the highest quality craftsmanship.

WHAT ARE PARK MODEL CABINS?

- They are built like a cabin and classified as an RV up to 400 sq. ft. and cost between \$50-\$120K depending on your customization.
- The RVIA seal qualifies our Park Model Cabins to be placed in most RV parks and campgrounds anywhere in the USA.
- They can also be situated on private properties to be used as hunting cabins and seasonal vacation homes with township approval.
- Park Model Cabins are not approved as a permanent residence.
- A Park Model Cabin is basically an upscale *tiny home* on wheels built to better standards with an RV classification for recreational use.



Upgrade your fuel guzzler RV to a "home away from home"

with full size appliances, bathroom and bedroom at your favorite location.